Megger.

DCM330 Fork multimeter User Guide





▲ Safety Information To ensure safe operation and service

of the Meter, follow these instructions. Failure to observe warnings can result in severe injury or death.

- Avoid working alone so assistance can be rendered.
- To enhance safety, test leads should be disconnected from instrument when not in use.
- Do not use test leads or the Clamp Meter if they look damaged.
 Do not use the Meter if the Clamp Meter is not operating properly or if it is wet
- Use the Clamp Meter only as specified in the Instruction card or the protection provided by the Clamp Meter might be impaired.
- Special precautions are necessary when operating in situations where exposed live parts at dangerous voltages may be encountered. Personal protective equipment (not supplied with this instrument) should be used.

Symbols as marked on the Tester and Instruction card

- ▲ Risk of electric shock
- See instruction card Δ
- Equipment protected by double or reinforced insulation
- Éâ Battery
- Earth
- **€** Conforms to EU directives
- Application around and removal 4 from hazardous live conductors is permitted
- Do not discard this product or X throw away

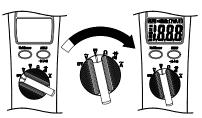
Maintenance

Do not attempt to repair this Clamp Meter. It contains no user-serviceable parts. Repair or serving should only be performed by qualified personal.

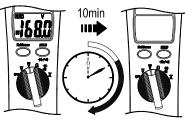
Cleaning

Periodically wipe the case with a dry cloth and detergent do not use abrasives or solvents.

Power On / Off

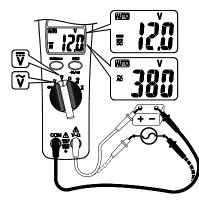


Auto Power Off



The meter will automatically shut itself off after approximately 10 minutes after power on.

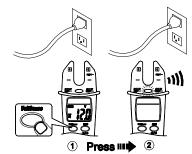
AC V / DC V



Data Hold

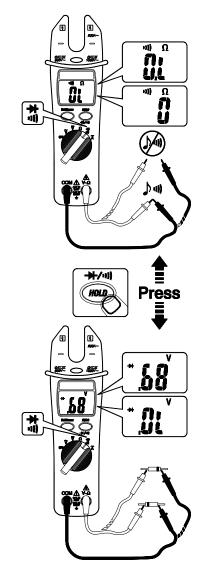


VoltFinder

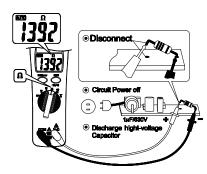


- VoltFinder can be activated on any range including OFF.
- 2. Test leads are not used for the VoltFinder function.
- 3. Press and hold the VoltFinder button. The display will go black, a tone sounds and the red LED near the fork jaw will illuminate briefly to verify that the instrument is operational. Continue to hold the VoltFinder button.
- 4. If a voltage of 50V to 1000V (50 to 500Hz) is detected near the jaw ,a continuous tone sounds and the red LED near the jaw illuminates.

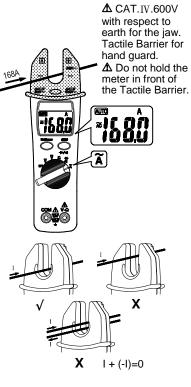
Diode / Continuity

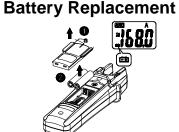


Resistance



ACA





Specifications

1-1 General Specifications LCD display digits : 3 1/2 digit large scale LCD readout.

Display count: 2000 counts. Measuring rate: 1.5 times / sec. Overrange display :

"OL" is displayed for " Ω " functions, shows the real value for "A" and "V" function.

Automatic power off time :

Approximately 10 minutes after power on.

Low battery indicator : is displayed.

Power requirement : R03 UM4 AAA 1.5V x 2 batteries Battery life : ALKALINE 250 hours. Not suitable for use with rechargeable cells.

1-2 Environmental Conditions Indoor Use. Calibration : One year calibration cycle.

Operating temperature :

0°C ~ 30°C (≤80% RH)

30°C ~ 40°C (≦75% RH)

40°C ~ 50°C (≤45% RH)

Storage temperature :

-20 to +60°C, 0 to 80% RH (batteries not fitted).

Dimensions (W x H x D) :

54mm x 193mm x 31mm Weight: 280g including battery. Accessories : Battery (installed), Carrying case and User manual. Overvoltage category : IEC 61010-1 1000V CAT. III. 600V CAT.IV.

CAT Application field

Ι	The circuits not connected to mains.
п	The circuits directly connected to Low-voltage installation.
Ш	The building installation.
IV	The source of the Low-voltage installation.

Operating altitude : 2000m (6562 ft) Conductor Size : 16mm diameter. Pollution degree : 2 EMC : EN 61326-1 Shock vibration : Sinusoidal vibration per MIL-T-28800E (5 ~ 55 Hz, 3g maximum). **Drop Protection :** 1.2m drop to hardwood on concrete

1-3 Electrical Specifications

Accuracy is \pm (% reading + number

of digits) at 23°C \pm 5°C < 80%RH.

Temperature coefficient :

Add 0.2 x (Specified accuracy) / °C, < 18°C. > 28°C.

DC / AC Volts

floor.

Range	DC Accuracy	AC Accuracy
200.0V	±(1.0% + 2dgt)	+(1.5% + 5dat)
1000V		±(1.5% + 5dgt) 50Hz ~ 500Hz

Over voltage protection : DC / AC1000V Input Impedance :

 $2 M\Omega //$ less than 100pF. CMRR / NMRR : (Common Mode Rejection Ratio) (Normal Mode Rejection Ratio) V_{AC} : CMRR > 60dB at DC, 50Hz / 60Hz V_{DC} : CMRR > 100dB at DC, 50Hz / 60Hz NMRR > 50dB at DC, 50Hz / 60Hz

AC Conversion Type : Average sensing rms indication.

AC Current

Function	Range	Accuracy
A ~ (50~60Hz)	0.0 ~ 200.0A	±(3.0% + 3 dgt)

Overload protection : 400 Arms AC Conversion Type : Average sensing rms indication.

* Adjacent conductor influence : <0.08 A/A

Resistance

Range	Accuracy
200.0 Ω	±(1.0% + 5 dgt) *2
2.000 KΩ	±(1.0% + 2 dgt)
20.00 KΩ	
200.0 KΩ	
2.000MΩ	
20.00 MΩ	±(1.9% + 5 dgt) *1

Overload protection : 600Vrms Open circuit Voltage : -1.3V approx.

* 1 < 100 dgt rolling.

* 2 < 10 dat rolling.

Diode Check and Continuity

Resolution	Accuracy
1 mV	±(1.5%+0.05 V)*

* For 0.4V ~ 0.8V Max.Test Current: 1.5mA Max. Open Circuit Voltage : 3V **Overload Protection :** 600Vrms **Continuity :** Internal beeper activates if the resistance of the circuit under test is less than 50 Ω . It will then turn off if the resistance is increased beyond 250 Ω . Response time is approximately 0.25~1 sec.

Limited Warrantv

This Meter is warranted to the original purchaser against defects in material and workmanship for 1 year from the date of purchase. During this warranty period, manufacturer will, at its option, replace or repair the defective unit, subject to verification of the defect or malfunction.

This warranty does not cover, disposable batteries, or damage from abuse, neglect, accident, unauthorized repair, alteration, contamination, or abnormal conditions of operation or handling.

Any implied warranties arising out of the sale of this product, including but not limited to implied warranties of merchantability and fitness for a particular purpose, are limited to the above. The manufacturer shall not be liable for loss of use of the instrument or other incidental or consequential damages, expenses, or economic loss, or for any claim or claims for such damage, expense or economic loss. Some states or countries laws vary, so the above limitations or exclusions may not apply to you.

Megger Limited

Archcliffe Road, Dover, CT 17 9EN United Kingdom Tel +44 (0) 1304 502100

Valley Forge Corporate Centre 2621 Van Buren Avenue, Norristown PA 19403, USA Tel +1-979-690-7925

Email sales@megger.com Web www.megger.com